

Homework Summer Vacation

CLASS – UKG



Admission No._____Class & Sec _____Roll No. _____

Name ______Father Name _____




Summer, summer, is almost here, Time for fun, and swimming gear. Trips to the beach, Are always such fun, Along with baseball, and games where we run. Summer, Summer, Is almost here, I can hardly wait, let's give a big CHEER!

- Holiday Homework has to be done under the parental guidance.
- It must be done in a very tidy and presentable manner.
- Originality of the work will be appreciated.
- Revise the work done in the month of April and May.
- Watch informative channels like Discovery kids, Animal Planet, YouTube Kids etc. to enhance your knowledge.
- Homework must be labelled properly with name, class and roll number of the child.
- To inculcate a habit, always converse in English with family and friends. Looking forward to see you soon!

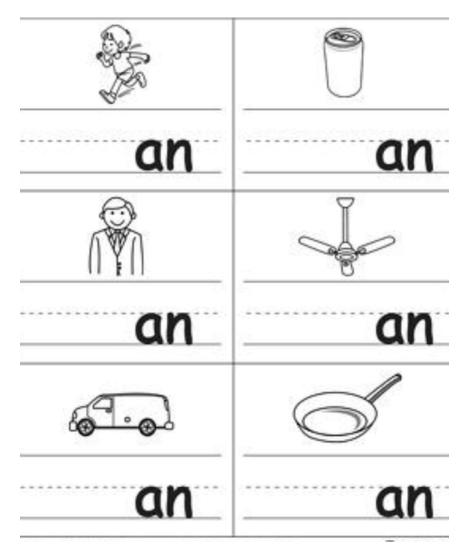
HAPPY HOLIDAYS!



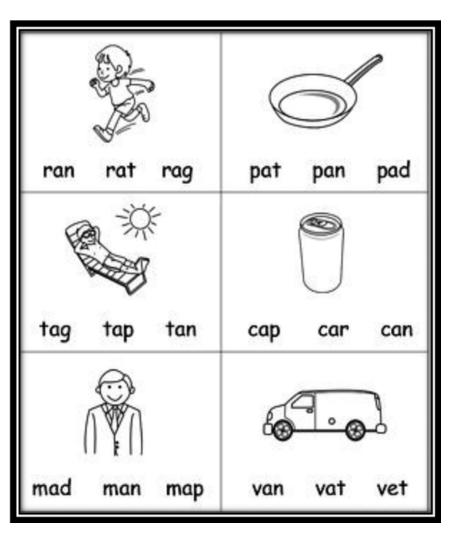
Learn and write Aa to Zz (Cursive)




Write the correct letter to complete each word below.



Circle the correct word that matches the picture.



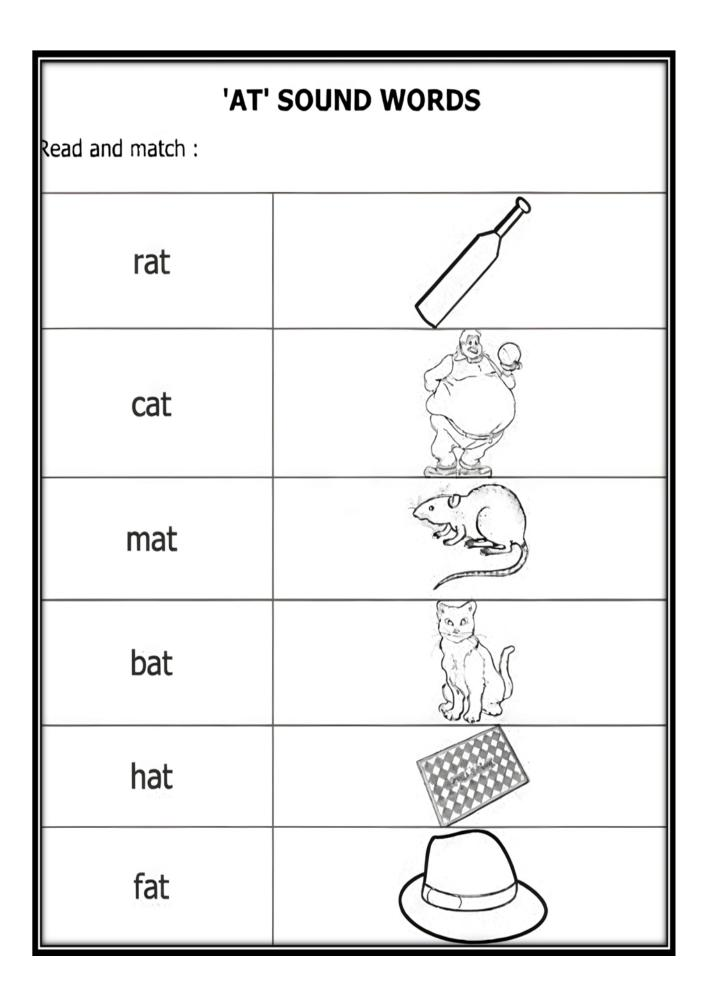
Fill in 'a' sound words.



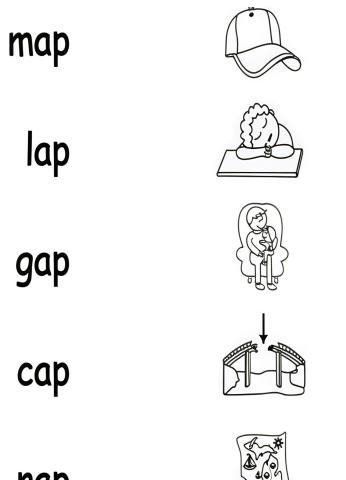
Match each word with its picture.

	fan	
	cat	
	bag	
R	man	
	сар	
	bat	22
	tap	
State of the second sec	hat	
	mat	
	rat	0
	pan	WELLOME
AL.	van	

Read and match 'at' sound words.



Match the word with the pictures



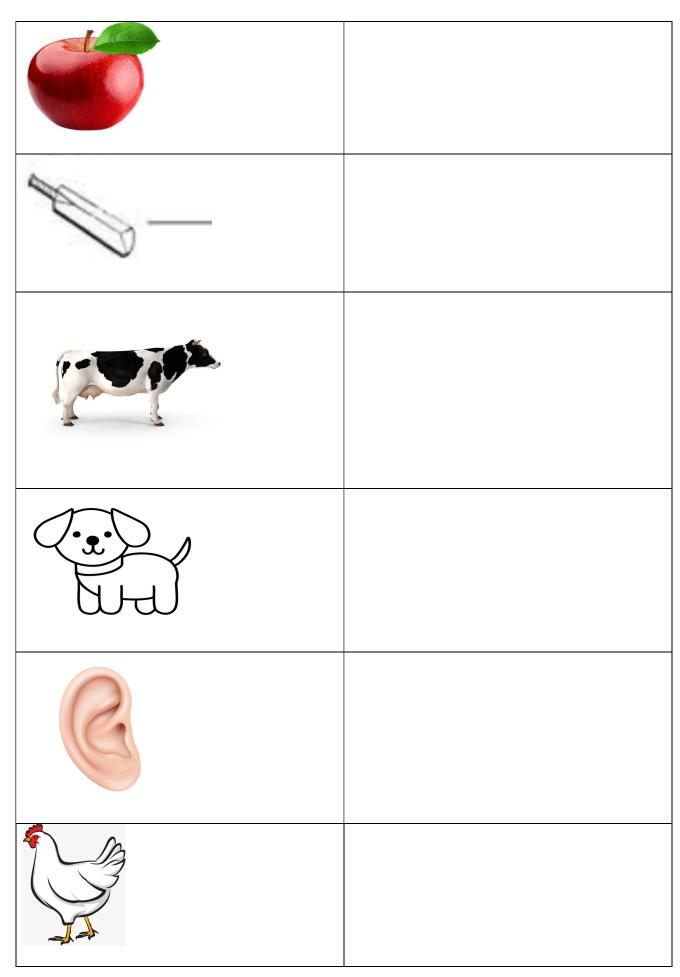
nap



Write 'a' sound words.

ag	ар	at

Look at the picture and write the name.




Write spelling A to J

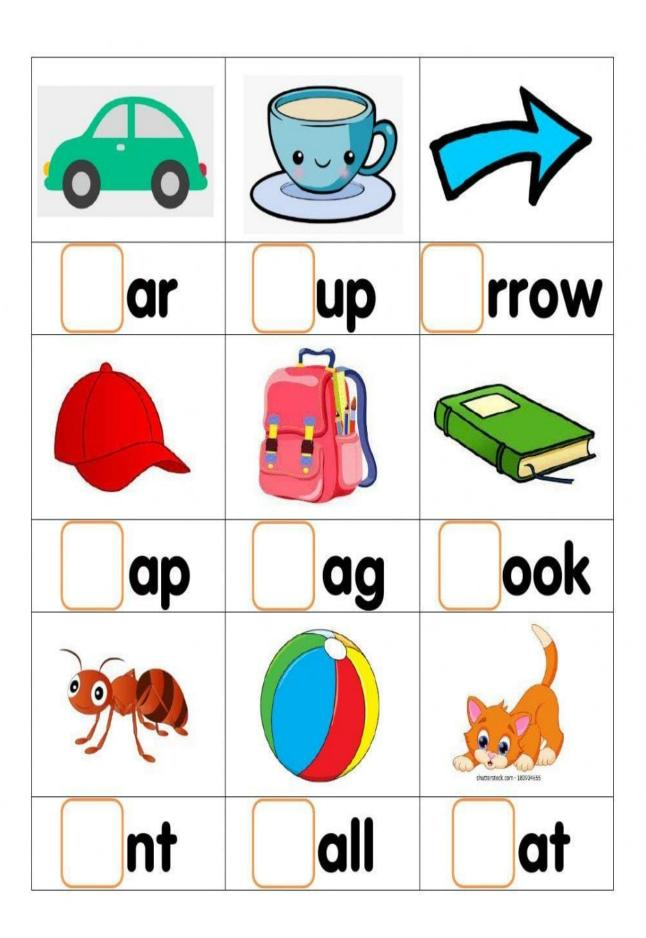
Circle the word that starts with the letter 'D':

- . Dog
- . Cat
- . Apple
- Ball


Colour the pictures that begin with the sound of letter 'b'



Fill the correct beginning sound of each picture




Tick the words that have letter B





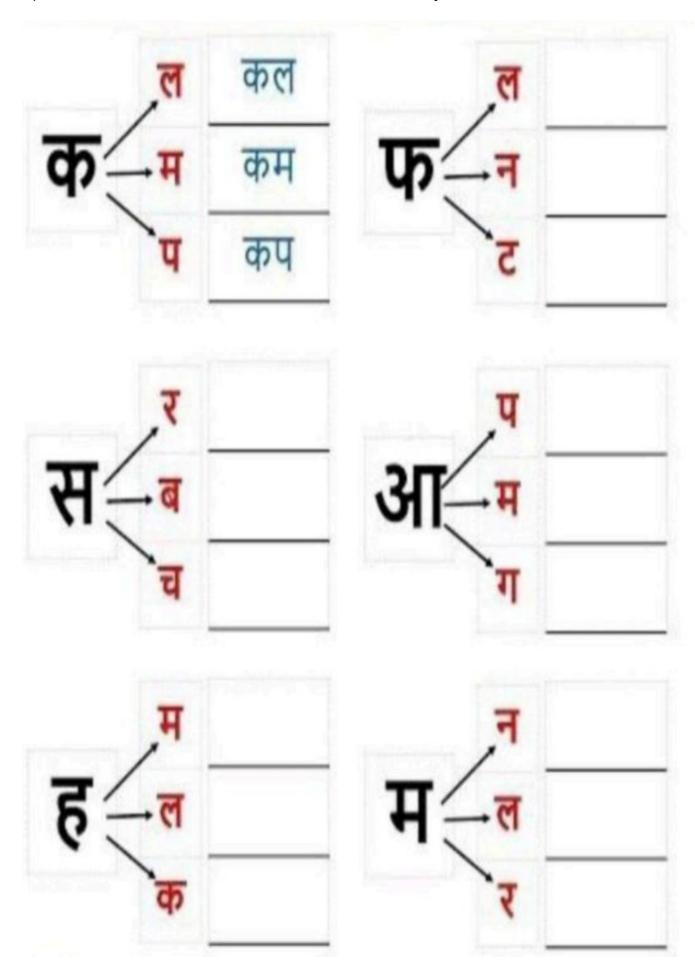
रिक्त स्थान भरो।





दो वर्णों के शब्द जोड़कर लिखो । अक्षर जोड़ो और शब्द बनाओं।


तीन वर्णों के शब्द जोड़कर वि	लेखो।	
क + म + ल =	कमल	*
स + ड़ + क =		>
म + ट + र =		0.000 °
ब + त + ख =		3
श + ह + द =		5
न + म + क =		
भ + व + न =		
प + द + क =		8




एक अक्षर के साथ अलग.अलग अक्षर जोड़कर शब्द बनाओ।


चित्र देखकर खाली स्थान भरो।










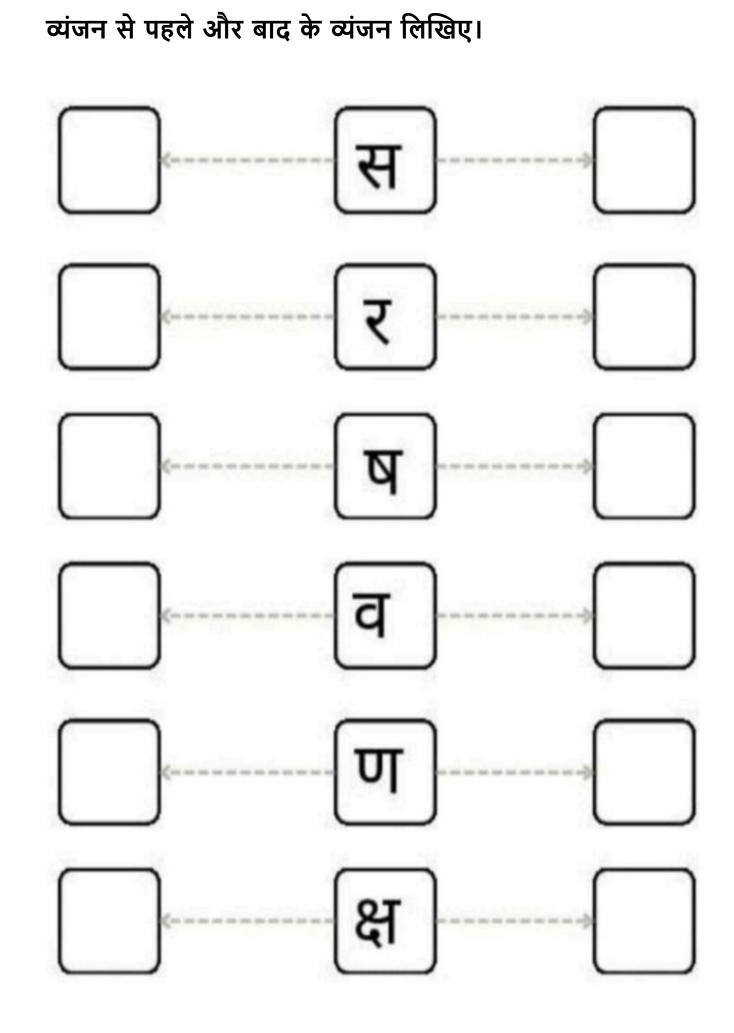






सही शब्द पर गोला लगाओ।

-	माला	शाला	भाला
AAA	जाल	हाथ	भात
A CONSTRUCT	माना	दाना	जाना
2	नाग	झाग	भाग
N	गधा	गदा	सदा
	थाना	भाना	गाना



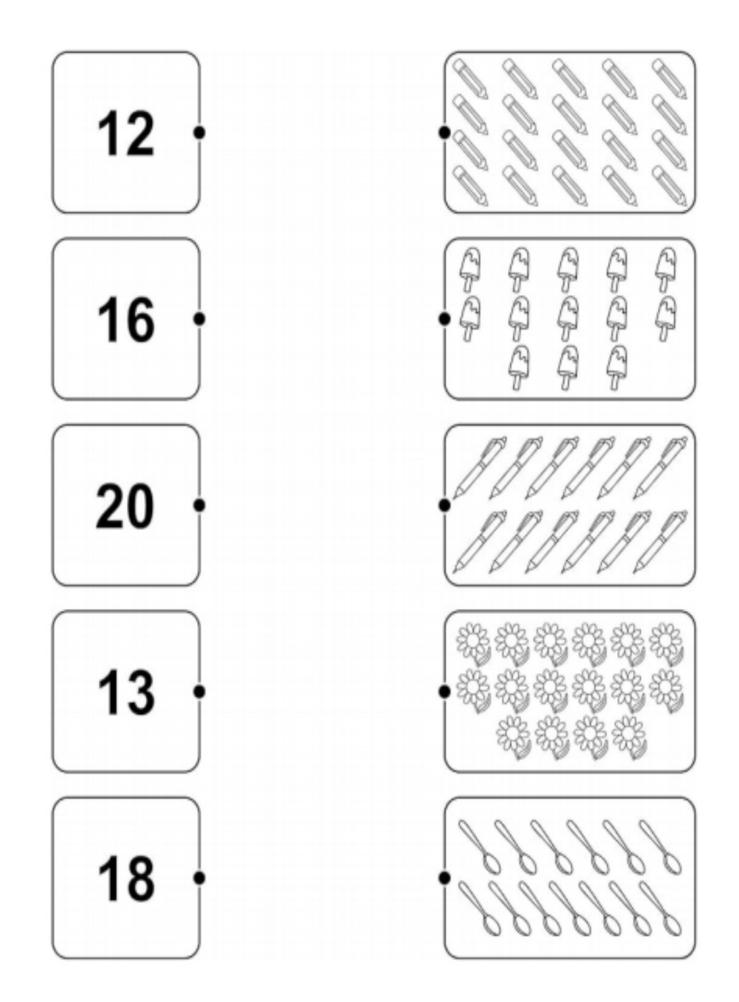


Write and learn counting 1 to 100.

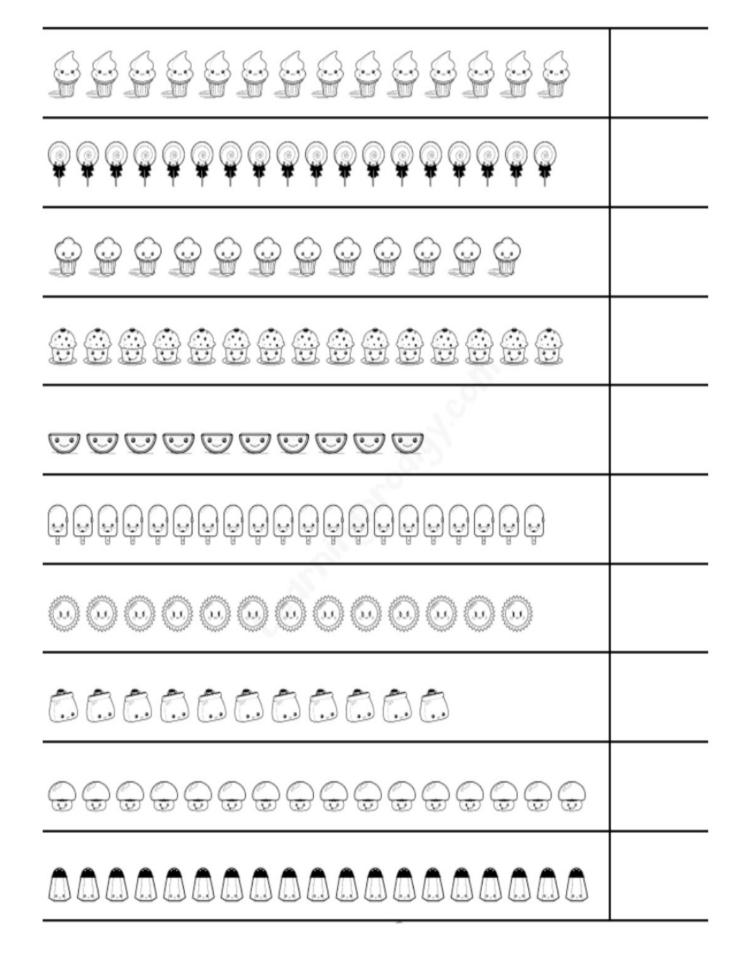
		1	1	1			
TN:11 !	··	hlank					

Fill in the blanks


50			20	
	39			9
		28		
47			17	
	36			
45		25		5
			14	
	33			
		22		



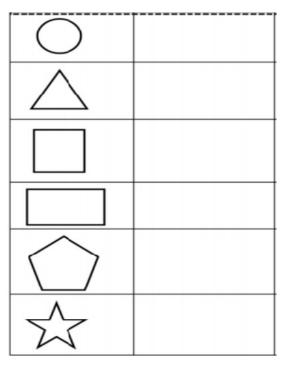
Count and write



Match the shapes.



Write and learn shapes name




Learn and write table of 2,3.

2	×	1	=	2	3	×	1	=	3

Learn and write table of 4.

4	×	1	=	4	4	×	1	=	4


Colour the smallest number



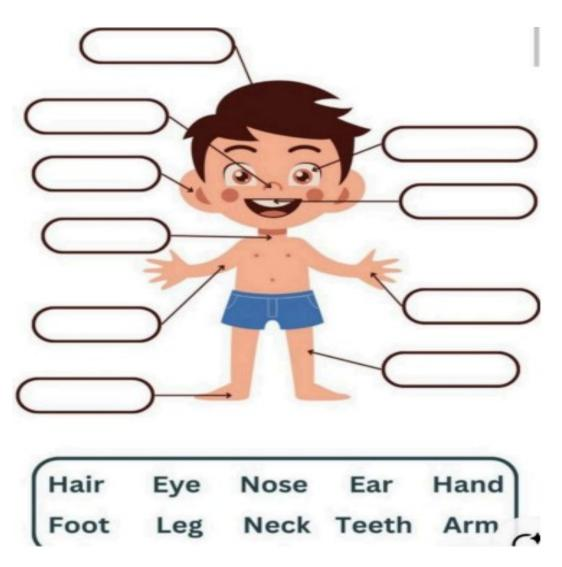
Write and learn numbers name 1 to 10

1	
2	
3	
4	
5	
6	
7	
8	
9	
10	


Colour the big number



- Ques.1:- What is your name?
- Ques.2:- How old are you?
- Ques.3:- In which class do you study?
- Ques.4:-In which school do you study?
- Ques.5:- What is your father's name?
- Match it to the correct body part







Project work

- ✓ Draw and colour fruits any five
- \checkmark Write table 2,3 & 4.
- ✓ Project work A4 size sheet.

हिन्दी

- ✓ अ से श्र तक दो पेज बोलकर लिखो।
- ✓ दो, तीन, चार वर्णो वाले शब्द दो पेज बोलकर बोलकर लिखो।
- ✓ क से ह तक आ की मात्रा दो पेज बोलकर लगाओ।
- √ आ की मात्रा वाले शब्द दो पेज बोलकर लिखो।

English

- ✓ Write and learn capital and small A to Z (Cursive). (Two time)
- \checkmark Write and learn spelling A to J. (Two time)
- ✓ Write and learn a sound words. (Two time)
- \checkmark Do holiday homework three in one notebook.

Maths

- ✓ Write and learn counting 1 to 100. (Two time)
- ✓ Write and learn table 2,3 & 4. (Two time)
- ✓ Write and learn shapes name. (Two time)
- ✓ Write and learn number name 1 to 10. (Two time)
- \checkmark Do holiday homework three in one notebook.

Here is a holiday homework pocket for your children

Dear Parents

Please note:-

*Spend some quality time with your kids.

*Take them to the places where they can explore and learn new things. *Involve your child in household chores like laying the table, watering the plants, arranging their toys, cleaning of cupboards etc.

*Encourage your ward to cultivate the habit of reading, share the toys and things with siblings and friends, respect and help elders at home.

* Make them use magical words:

SORRY, PLEASE, EXCUSE ME, THANK YOU